MERGER OF FS INVESTMENT CORPORATION & CORPORATE CAPITAL TRUST

Investor presentation

JULY 23, 2018

STRATEGIC RATIONALE

Combination of FS Investment Corporation (FSIC) and Corporate Capital Trust (CCT) expected to generate significant value for both FSIC and CCT shareholders through enhanced portfolio diversification, potential improved secondary market liquidity and expected cost savings

		NEAR TERM BENEFIT	LONG TERM BENEFIT
Increased scale &	 Pro forma 2nd largest publicly-traded BDC by total assets 	✓	
	 Expanded equity research coverage to reach a broader set of investors¹ 	✓	
secondary market	 Potential trading volume of ~\$13M² per day provides path for greater institutional ownership 	✓	
liquidity	 Provides framework to maximize economies of \$18 billion platform and ultimately construct the industry's largest public BDC 		✓
Enhanced portfolio diversification	Expect to optimize usage of combined 30% capacity for non-eligible portfolio companies		
	 Reduces pro forma concentration of top 10 holdings 	✓	
	 Creates pro forma portfolio comprised of 221 portfolio companies with investments across 2 different industries 	³ ✓	
Reduced	Eliminates duplicative operating expenses	✓	
operating expenses	Larger asset base should lead to lower combined expense ratio	✓	
	Ability to consolidate existing borrowing facilities		✓
Lower financing costs	Potential to improve access to debt capital markets		✓
	Reduced financing spreads have generally been available for larger BDCs		✓

All data in presentation as of 3/31/2018 unless otherwise stated

^{1.} Assumes existing analyst coverage for FSIC and CCT continue for combined company

^{2.} Sum of CCT and FSIC average daily trading volume (ADTV) as of 7/20/2018.

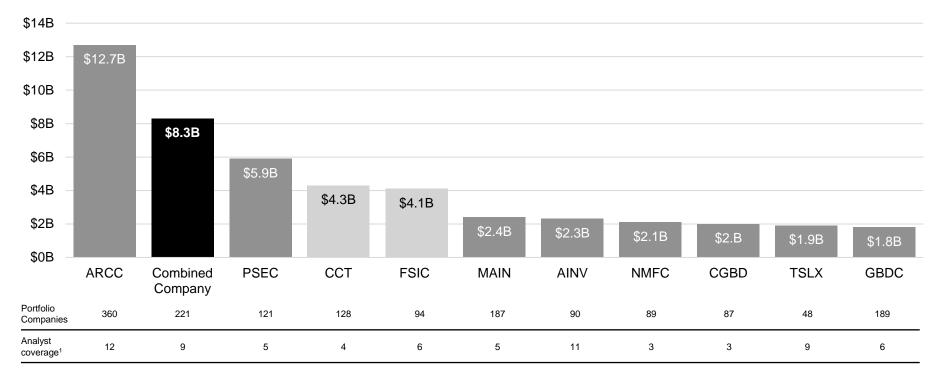
TRANSACTION SUMMARY

Combination focused on driving shareholder value

	SUMMARY OF KEY TERMS		
Total	 Stock for stock merger with exchange ratio determined by respective net asset values of FSIC and CCT prior to closing (NAV for NAV) 		
consideration	 CCT shareholders to receive shares in FSIC. Combined company to trade under the ticker symbol "FSIC" on the New York Stock Exchange 		
Face	Base management fee of 1.50%		
Fees	 20% incentive fee over a 7% hurdle rate remains unchanged 		
	Pro forma leverage at 0.70x		
Pro forma balance sheet	Investments in 221 portfolio companies		
balarioc silect	Flexible capital structure with diversified debt maturity schedule		
Required shareholder	FSIC: Affirmative vote of a majority of votes cast where a quorum is present		
approvals	CCT: Affirmative vote of a majority of outstanding shares		
Evacated timing	Expect to file definitive joint proxy by early September 2018		
Expected timing	 Anticipate closing by end of 2018, subject to shareholder approval and other customary closing conditions 		
	 Attractive pro forma dividend yield of 8.3% based on combined 3/31 NAV 		
Dividends	 CCT shareholders will receive a distribution of previously undistributed net investment income and net realized gains of CCT at or near closing 		
Governance	FS/KKR Advisor, LLC (Joint Advisor) will continue to serve as the investment adviser of the combined company		
	Joint Advisor Investment Committee members to remain unchanged		

SCALE: CREATES ONE OF THE LARGEST BDCS IN THE SECTOR

Public BDCs by total assets



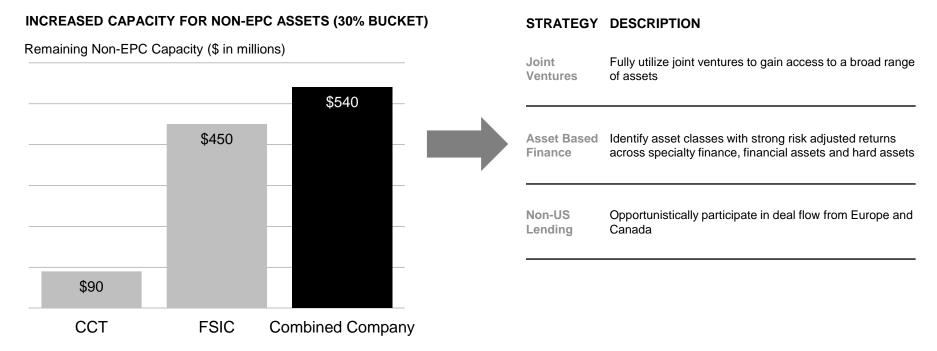
ENHANCES PORTFOLIO DIVERSIFICATION

	FSIC	ССТ	Combined Company
Number of Portfolio Companies	94	128	221
% Represented by Top 10 Issuers ¹	35%	27%	19%
Investments at Fair Value ²	\$3,804	\$3,992	\$7,796
ASSET CLASS 1 1st Lien 2nd Lien 0 ther Sr Secured Subordinated Debt Asset Based Finance SCJV Equity/other	12.3% 12.9% 4.3% 65.2%	7.6% 9.6% 10.2% 4.9%	3.9% 5.6% 11.6% 51.5%
INDUSTRY Capital Goods Software & Services Commercial & Professional Services Diversified Financials Materials Consumer Durables & Apparel Retailing Health Care Equipment & Services Energy Consumer Services SCJV Automobiles & Components Other	0.5% 11.9% 28.9% 6.2% 6.3% 6.0% 4.6% 12.3% 9.5% 3.8%	19.2% 14.7% 11.8% 7.6% 2.8% 10.7% 4.7%	3.2% 3.9% 4.1% 4.2% 5.3% 5.5% 5.8% 7.0%

^{1.} Excludes CCT's Strategic Credit Opportunities Partners (SCJV) 2. \$ in millions

EXPECTED ENHANCEMENTS TO PORTFOLIO YIELD

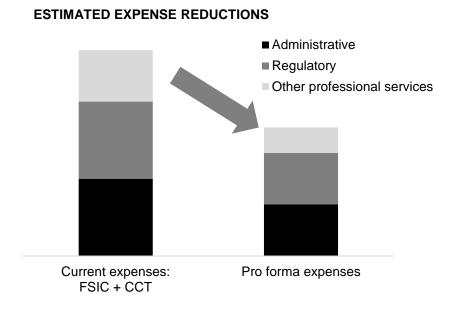
Ability to optimize capacity for non-eligible portfolio company (EPC) assets provides potential catalyst to increase portfolio yield and net investment income



EXPECTED REDUCTION OF OPERATING EXPENSES

Merger is expected to create operational synergies and eliminate duplicative expenses, resulting in near-term G&A savings

CATEGORY	POTENTIAL SAVINGS
Administrative	Administrative feesDirectors' feesD&O insurance
Regulatory	Quarterly and annual filingsSarbanes-Oxley expenses
Other professional services	Legal expensesInternal audit feesTax consulting expensesPrinting expenses



Larger asset base expected to lead to lower expense ratio for the combined company

POTENTIAL TO REDUCE FINANCING COSTS

Improved access to the capital markets at a potentially lower cost

KEY CONSIDERATIONS

- Consolidated, simplified pro forma capital structure provides incremental flexibility
- Diversified maturity profile
- Pro forma entity's scale and diversification expected to




15%

improve funding costs over time			36%
	12%		
■ RCF ■ Term Loan ■ Unsecured	FSIC	CCT	Combined
Available committed debt capacity ¹	\$260	\$575	\$836
Utilization	87%	74%	80%
Debt / equity	77%	64%	70%
Weighted average stated interest rate	4.4%	4.6%	4.5%

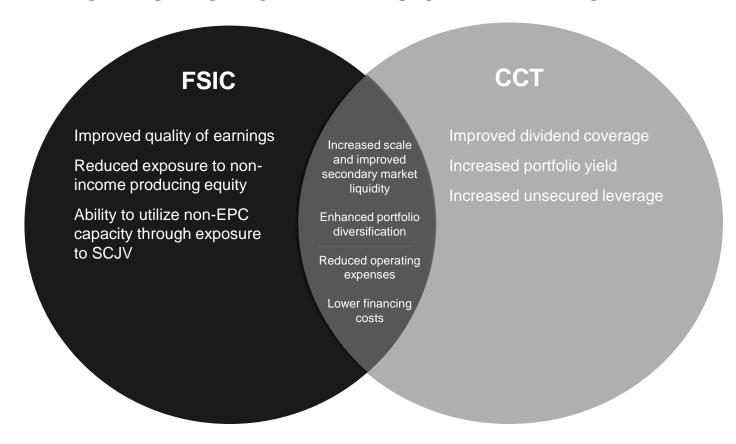
\$ in millions

INDICATIVE MERGER TIMELINE

The timeline below is subject to regulatory & shareholder approval



EXPECTED FUND-SPECIFIC BENEFITS OF THE MERGER



APPENDIX

TOTAL MERGER CONSIDERATION

Total consideration will be based on the net asset value of FSIC and CCT

NAV AT TIME OF CLOSING WILL TAKE INTO ACCOUNT

- Any merger-related expenses
- Distribution of CCT's estimated undistributed net investment income and net realized capital gains to be declared pre-merger

ILLUSTRATIVE COMBINATION BASED ON NET ASSET VALUE AS OF MARCH 31, 20181



Illustrative exchange ratio	2.153	
(/) FSIC NAV	\$9.16	
CCT NAV	\$19.72	

	ССТ	FSIC	Combined
NAV per share	\$19.72	\$9.16	\$9.16
Shares outstanding ²	127.1	245.6	519.2
Total NAV ³	\$2,506	\$2,250	\$4,756

- 1. Does not include impact of adjustments contained in the merger agreement, including merger related expenses, mandatory tax distribution for CCT or share repurchases
- Shares outstanding in millions
- s. \$ in millions

SIDE-BY-SIDE COMPARISON: FSIC AND CCT1

		FSIC	CCT	Combined Company
	Investment portfolio (\$mm)	\$3,804	\$3,992	\$7,796
	Portfolio companies	94	128 ²	221 ³
	% Senior secured	73%	73%4	73% ⁴
Portfolio	% Asset based finance	1%	10%	6%
Statistics	% SCJV	0%	8%	4%
	% Equity/Other	12%	5%	8%
	% Direct originations	92%	81%	86%
	% Non-accruals	0.0%	2.4%	1.2%
	Total assets (\$mm)	\$4,058	\$4,278	\$8,335
	% Secured borrowings (based on principal outstanding)	37%	85%	60%
	% Fixed rate liabilities (based on principal outstanding)	63%	15%	40%
Financial	Common equity (\$mm)	2,250	2,506	4,756
	LTM investment income (\$mm)	414	405	819
Statistics	LTM expenses (\$mm)	(213)	(197)	(410)
	LTM net investment income (\$mm)	202	207	409
	Gross portfolio yield prior to leverage ⁵	10.9%	9.6%	10.2%
	Average cost of debt	4.4%	4.6%	4.5%
Market Statistics ⁶	Market capitalization (\$mm)	\$1,915	\$2,112	-
	Price as % of 52-week high	86%	89%	-
	P/NAV	0.86x	0.85x	-
	P/E 2018E	9.8x	10.4x	-
	Dividend yield	9.6%	9.6%	-

^{1.} Portfolio and financial statistics percentages represent percentages of fair market value unless otherwise stated

Market data as of 7/20/2018

^{2.} Excludes portfolio companies held solely in Strategic Credit Opportunities Partners, LLC (SCJV). SCJV is a joint venture between CCT and Conway Capital, an affiliate of Guggenheim Life and Annuity Company and Delaware Life Insurance Company

^{3.} Does not sum to 222 because FSIC and CCT had one overlapping portfolio company as of 3/31/2018

Excludes investment in SCJV

^{5.} Based on amortized cost; FSIC: gross portfolio yield excluding non-income producing assets; CCT: weighted average annual yield for accruing debt investments computed as (i) the sum of (a) the stated annual interest rate of each debt investment, multiplied by its par amount, adjusted to U.S. dollars and for any partial income accrual when necessary, as of the end of the applicable reporting period, plus (b) the annual amortization of the purchase or original issue discount or premium of each accreting debt investment; divided by (ii) the total amortized cost of debt investments included in the calculated group as of the end of the applicable reporting period; Pro forma gross portfolio yield based on weighted average of amortized cost of FSIC income producing assets and amortized cost of CCT debt investments

DISCLAIMER

Forward-Looking Statements

Statements included herein may constitute "forward-looking" statements as that term is defined in Section 27A of the Securities Act of 1933, as amended, and Section 21E of the Securities Exchange Act of 1934, as amended by the Private Securities Litigation Reform Act of 1995, including statements with regard to future events or the future performance or operations of FS Investment Corporation ("FSIC") and Corporate Capital Trust, Inc. (CCT and together with FSIC, the "Funds"). Words such as "believes," "expects," "projects," and "future" or similar expressions are intended to identify forward-looking statements are subject to the inherent uncertainties in predicting future results and conditions. Certain factors could cause actual results to differ materially from those projected in these forward-looking statements. Factors that could cause actual results to differ materially include changes in the economy, risks associated with possible disruption to a Fund's operations or the economy generally due to terrorism or natural disasters, future changes in laws or regulations and conditions in a Fund's operating area, failure to obtain requisite shareholder approval for the Proposals (as defined below) set forth in the Proxy Statement (as defined below), failure to consummate the business combination transaction involving the Funds, the price at which shares of FSIC's and CCT's common stock trade on the New York Stock Exchange, uncertainties as to the timing of the consummation of the business combination transaction involving the Funds, unexpected costs, charges or expenses resulting from the business combination transaction involving the Funds. Some of these factors are enumerated in the filings the Funds made with the Securities and Exchange Commission (the "SEC") and will also be contained in the Proxy Statement when such document becomes available. The inclusion of forward-looking statements should not be regarded as a representation that any plans, estimates or expectations will be achieved. Any forward-lookin

Additional Information and Where to Find It

This presentation relates to a proposed business combination involving the Funds, along with related proposals for which shareholder approval will be sought (collectively, the "Proposals"). In connection with the Proposals, the Funds intend to file relevant materials with the SEC, including a registration statement on Form N-14, which will include a joint proxy statement of FSIC and CCT and a prospectus of FSIC (the "Proxy Statement"). This communication does not constitute an offer to sell or the solicitation of an offer to buy any securities or a solicitation of any vote or approval. No offer of securities shall be made except by means of a prospectus meeting the requirements of Section 10 of the Securities Act of 1933, as amended. SHAREHOLDERS OF THE FUNDS ARE URGED TO READ ALL RELEVANT DOCUMENTS FILED WITH THE SEC, INCLUDING THE PROXY STATEMENT WHEN IT BECOMES AVAILABLE, AS WELL AS ANY AMENDMENTS OR SUPPLEMENTS THERETO, BECAUSE THEY WILL CONTAIN IMPORTANT INFORMATION ABOUT FSIC, CCT, THE BUSINESS COMBINATION TRANSACTION INVOLVING THE FUNDS AND THE PROPOSALS. Investors and security holders will be able to obtain the documents filed with the SEC free of charge at the SEC's web site, http://www.sec.gov, from FS Investment Corporation's website at www.fsinvestmentcorp.com and Corporate Capital Trust, Inc.'s website at www.corporatecapitaltrust.com.

Participants in the Solicitation

The Funds and their respective directors, executive officers and certain other members of management and employees, including employees of FS/KKR Advisor, LLC, FS Investments, KKR Credit Advisors (US) LLC and their respective affiliates, may be deemed to be participants in the solicitation of proxies from the shareholders of the Funds in connection with the Proposals. Information regarding the persons who may, under the rules of the SEC, be considered participants in the solicitation of the Funds' shareholders in connection with the Proposals will be contained in the Proxy Statement when such document becomes available. This document may be obtained free of charge from the sources indicated above.